
# **Ultimate DIY Tips and Tricks: Harmonize Your Home Decorations**

Embark on an extraordinary journey of home transformation with our comprehensive guide to DIY tips and tricks for harmonizing your home decorations. Whether you're a seasoned DIY enthusiast or just starting to explore your creativity, this article empowers you to elevate your living space into a sanctuary of beauty and tranquility.



### Beginner's Guide To Feng Shui: Ultimate DIY Tips and Tricks to Harmonize Your Home Decorations. by Philip Dunn

★ ★ ★ ★ 5 out of 5

Language : English

File size : 702 KB

Text-to-Speech : Enabled

Screen Reader : Supported

Enhanced typesetting : Enabled

Print length : 46 pages

Lending : Enabled



#### **Color Coordination: A Symphony of Hues**

Color plays a pivotal role in setting the ambiance and evoking emotions within your home. To achieve a harmonious color scheme, consider the following principles:

\* Rule of Three: Choose three primary colors to anchor your decor and create visual interest. \* Complementary Colors: Pair colors opposite each other on the color wheel, such as blue and orange or red and green, to

create dramatic accents. \* **Analogous Colors:** Select colors adjacent to each other on the color wheel, such as shades of blue or shades of green, for a cohesive and calming effect. \* **Neutral Palette:** Integrate neutral colors like white, black, or gray as a backdrop to showcase vibrant hues and create a sense of balance.

#### **Furniture Arrangement: The Art of Spatial Flow**

The arrangement of furniture sets the stage for the flow and functionality of your home. To create a harmonious layout, adhere to these guidelines:

\* Focal Point: Identify a focal point in each room, such as a fireplace, artwork, or window, and arrange furniture around it. \* Conversation Areas: Designate specific areas for conversation by grouping chairs and sofas together. \* Traffic Flow: Ensure there is ample space for movement around the room, avoiding any potential obstacles. \* Negative Space: Utilize empty space as an element of design, allowing rooms to breathe and preventing a cluttered look.

#### **Texture and Pattern: Adding Depth and Interest**

Incorporating texture and pattern adds depth and visual interest to your home decor. Embrace these tips for a harmonious blend:

- \* Mix and Match: Combine different textures and patterns to create a dynamic and eclectic atmosphere. \* Use Textiles: Textiles like curtains, rugs, and throw pillows are excellent ways to introduce texture and warmth.
- \* Consider Scale: Vary the scale of patterns to create visual interest. \* Experiment with Wallcoverings: Explore textured or patterned wallpapers to elevate your walls and add a unique touch.

#### **Lighting: Illuminating Ambiance and Harmony**

Lighting plays a transformative role in creating a harmonious atmosphere. Follow these principles for optimal illumination:

\* Layering: Combine different types of lighting, such as ambient, task, and accent lighting, to create a well-rounded effect. \* Warm and Cool Tones: Use warm lighting in cozy spaces like bedrooms and living rooms, while cool lighting is more suitable for areas like kitchens and bathrooms. \* Natural Light: Make the most of natural light by keeping windows unobstructed and incorporating reflective materials. \* Control and Dimming: Utilize dimmers and switches to adjust the intensity of light and create the desired ambiance.

#### **Accessories: Finishing Touches of Style**

Accessories add the finishing touches to your home decor, reflecting your personality and style. To harmonize accessories, consider:


\* Choose Meaningful Pieces: Display accessories that hold sentimental value or spark joy. \* Consider Scale and Proportion: Ensure accessories are proportionate to the size of the room and furniture. \* Mix and Match Styles: Don't be afraid to blend different styles to create a unique and eclectic look. \* Edit and Curate: Regularly review your accessories and remove any that no longer bring you joy or contribute to the overall harmony.

#### **Budget-Friendly Harmonization**

Creating a harmonious home decor doesn't have to be expensive. Embrace these budget-conscious tips: \* Upcycle and Repurpose: Give old items a new life by repainting, reupholstering, or repurposing them. \* Thrift and Secondhand Finds: Explore thrift stores and secondhand marketplaces for unique and affordable pieces. \* DIY Projects: Tackle simple DIY projects like painting walls, making throw pillows, or creating artwork to save money. \* Maximize Natural Elements: Incorporate plants, flowers, and natural materials to add freshness and beauty without breaking the bank.

Transforming your home into a haven of harmony and beauty is within your reach with the DIY tips and tricks outlined in this guide. Embrace color coordination, furniture arrangement, texture and pattern, lighting, accessories, and budget-friendly strategies to harmonize your home decorations effortlessly. Whether you're a seasoned DIY enthusiast or just starting your home decor journey, these principles will empower you to create a living space that reflects your personality and brings joy to your everyday life.

Remember, harmonizing your home decor is an ongoing process that requires creativity, attention to detail, and a willingness to experiment. By following these tips and embracing your own unique style, you can create a home that is both beautiful and deeply personal.



### Beginner's Guide To Feng Shui: Ultimate DIY Tips and Tricks to Harmonize Your Home Decorations. by Philip Dunn

★★★★★ 5 out of 5

Language : English

File size : 702 KB

Text-to-Speech : Enabled


Screen Reader : Supported

Enhanced typesetting : Enabled

Print length : 46 pages

: Enabled

Lending



## Nourishing Delights: Easy Recipes Without Salt, Oil, or Refined Sugar

Are you looking for delicious and healthy recipes that are free of salt, oil, and refined sugar? If so, you're in luck! This book is packed with over 100...



## The Art of Kitchen Fitting: A Masterful Guide to Culinary Transformation

The kitchen, the heart of every home, deserves to be a sanctuary of culinary inspiration and effortless efficiency. "The Art of Kitchen Fitting" by Joe Luker,...